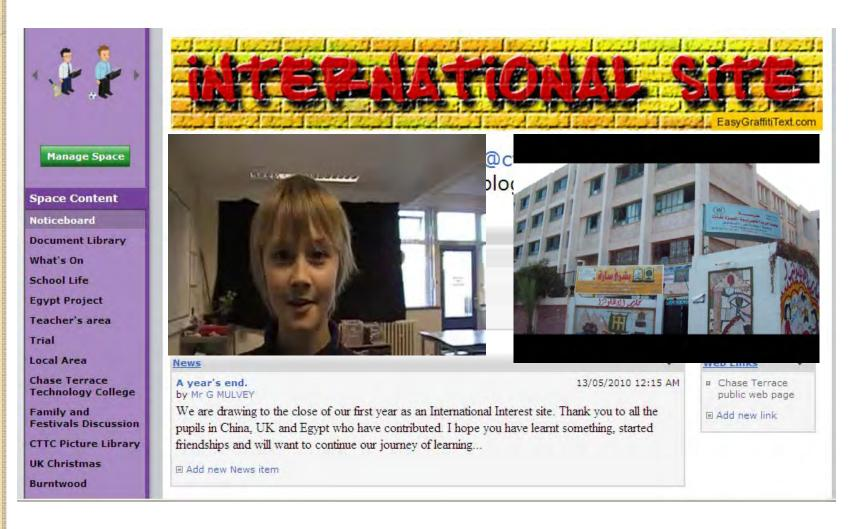
#### Video round the school.

Each school made a low quality film to introduce their schools. These were embedded into the landing page of the international site.



#### Video round the school.

Each school made a low quality film to introduce their schools. These were embedded into the landing page of the international site.



Our friends in Egypt have to travel for two and a half hours to get to the British Council offices to take part.

So we only managed two last year, but have more planned.



Representatives from two of our primaries joined our own students for a 1.5 hour portal to Egypt!

A lot of work went in on both sides to make this happen.

Pupils in Egypt waiting for the conference to start.

We played 'Guess the UK and Egyptian job!' Pupils mimed typical jobs in their countries. Some were very different, but many very similar.



Our fav was an Egyptian pupil who mimed "actor" by pretending to fall over dead on camera!

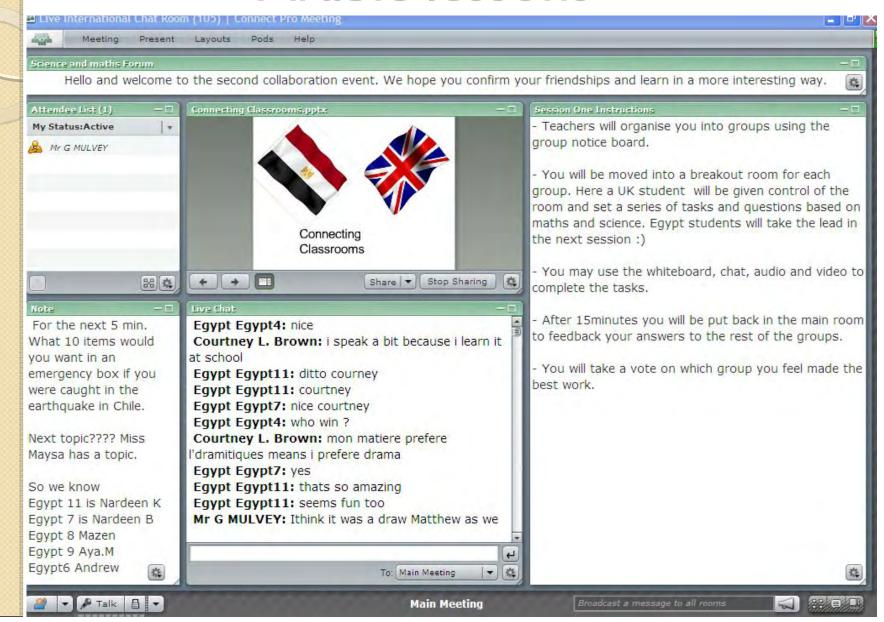






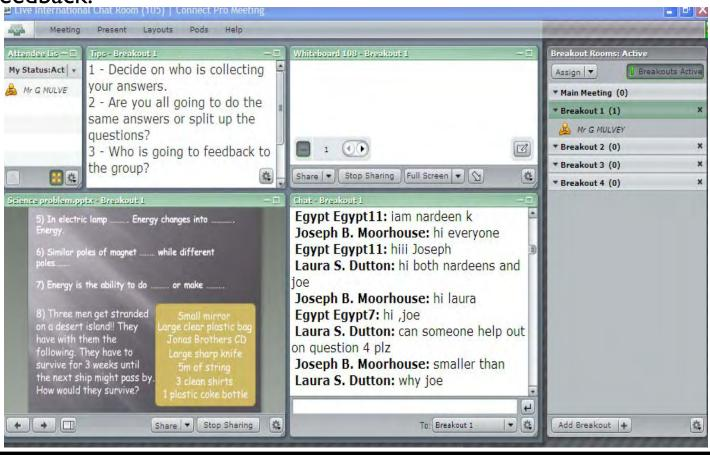
Pupils had to use Arabic, maths, each other and their partners on the TV to solve problems.

#### Arabic lessons



#### A breakout room!

Pupils go into rooms in groups of 4 to 6. Half UK and half Egyptian. They then set about problems for 20 min before coming back to the main room to feedback.




Pupils can meet, share files, use webcams and live chat in a secure environment. They are only allowed in with staff present.

# Egyptian teacher's view.

# Summary

- What links do you already potentially have in school.
- Make the link personal between as many people as possible.
- Find out the communication method your partner <u>already</u> uses. Eg Email, skype, facebook.
- Look to draw in other staff and other schools (local secondary or primary).

# International Local links links



y

# Thank you for listening.

Questions?